

Incorporating

# A REAL

## **Grilles & Diffusers**

### Series LSD Linear slot diffusers



- Popular diffuser series suitable for both extract and supply functions
- Can be supplied in sections to create runs of unlimited length
- Redesigned with numerous design improvements
- Plaster-in variant now available
- Simple and effective alignment method for multiple section units
- Slot boxes for connection to ductwork available



### Series LSD

Series LSD linear slot diffusers are a consistently popular diffuser series, well regarded due to their modern understated appearance, high air handling capacity and ability to perform both supply and extract functions.

Normally fitted into ceilings or at high level in sidewalls, slot diffusers are particularly suitable for installation in large open plan areas like offices or shopping centres. Through the use of multiple sections of diffuser, runs of unlimited length can be created.

Available with either a standard flanged or plaster-in frame, with 1 to 8 slots and a full range of options including internal deflectors to enable throw direction adjustment, end caps and polyester powder coating to any RAL or BS colour.

Linear slot diffusers are normally supplied complete with a specially adapted plenum box (side entry as standard) and brackets to suit. This not only connects the diffuser easily and effectively to ductwork, but also provides a discreet fixing method, avoiding any visible face fixings.



### **Design features**

Material	Extruded aluminium sections Steel fixings
Frame	Standard: Flanged Optional: Plaster-in
Sizes	1 to 8 slots Minimum length: 300mm Maximum length: Unlimited when made in sections Maximum section length: 2000mm
Fixings	Standard: None Optional: See page 8
Finish	Standard: Mill finish Optional: See page 10

### Quality assurance

HVC Supplies (Stourbridge) Ltd is an ISO 9001 certified company.



Assessed to ISO 9001 Cert/Ref No. 1186



### 2020 redesign

Series LSD linear slot diffusers have been completely redesigned in order to simplify installation, introduce new features and address common complaints about our old model.

#### Plaster-in frame

Linear slot diffusers are now available with a plaster-in frame

The new frame has a 1.35mm thick, 20mm wide flange set 3mm back from the face of the diffuser. A repeating pattern of four 12mm holes and one 5mm hole is punched into this, with the 5mm hole serving as a fixing point for a screw, and the 12mm holes producing a large area for plaster to bind to supporting plasterboard.

The new plaster-in frame uses the ordering code PLS.



#### Improved goalpost brackets

Goalpost brackets are now shallower and are manufactured with a folded return across their width, greatly increasing strength.

Where goalpost brackets are ordered, bolts will be sent secured to diffusers using bolt retainers.


Goalpost brackets are not available for diffusers fitted with OBDs.

### Improved alignment of sections

Multi-section alignment is now much improved.

Roll pins, inserted into integrated ports in the outer and inner profiles act to align adjacent sections. Ports are collapsed near the end of each profile to prevent pins being pushed completely into the ports.

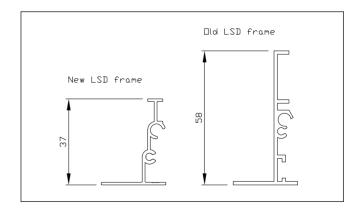
Roll pins are supplied loose with any multi-section diffuser.



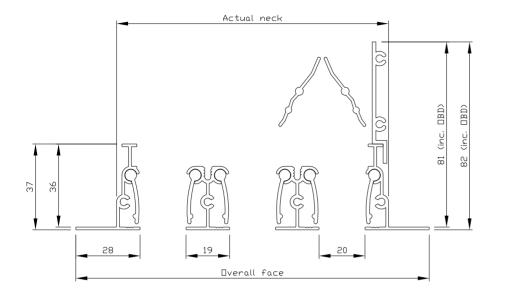
#### **Reduced depth**

Now just 37mm deep, Series LSD linear slot diffusers are suitable for more installations where space is at a premium.





## Technical drawings - Standard diffuser

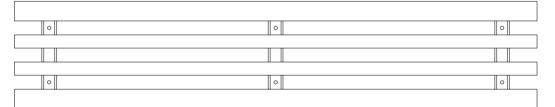


Number of slots	Actual neck (mm)	Overall face (mm)
1	41	76
2	80	115
3 (shown)	119	154
4	158	193
5	197	232
6	236	271
7	275	310
8	314	349

Non-standard slot widths are possible. Please contact HVC for more information.


OBD blades shown in incorrect orientation for clarity, in reality would run across diffuser neck (at 90° to shown).

No end caps





With end caps

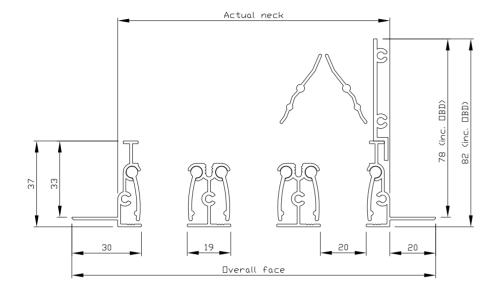


19

	Actual neck inc. end caps = Nominal - 7mm	
4		



## Technical drawings - Plaster-in diffuser




141802801193 (shown)11915841581975197236623627572753148314353	Number of slots	Actual neck (mm)	Overall face (mm)
3 (shown) 119 158   4 158 197   5 197 236   6 236 275   7 275 314	1	41	80
4 158 197   5 197 236   6 236 275   7 275 314	2	80	119
5   197   236     6   236   275     7   275   314	3 (shown)	119	158
6   236   275     7   275   314	4	158	197
7   275   314	5	197	236
	6	236	275
8 314 353	7	275	314
	8	314	353

Non-standard slot widths are possible. Please contact HVC for more information.

OBD blades shown in incorrect orientation for clarity, in reality would run across diffuser neck (at 90° to shown).

### 

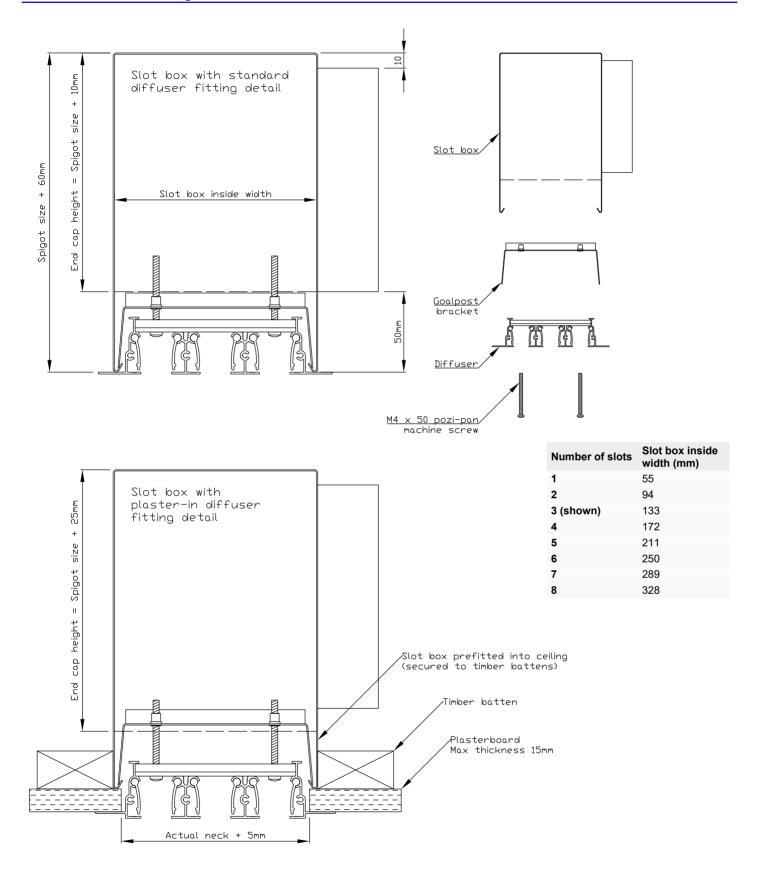
0	0	0
0	o	0
0.0000.0	000000000000000000000000000000000000000	000.0000.



**Please note:** Section drawing shows optional deflector blades Flat end caps are standard fit with plaster-in framed slot diffusers.



## Technical drawings - Diffuser c/w slot box



Slot boxes are supplied with brush seal strips fitted to end caps to reduce leakage from between the diffuser and the box.

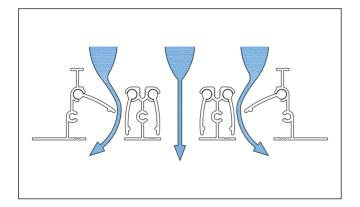


### **Diffuser** options

### Internal deflector blades

Recommended for supply applications, internal deflectors are anodised matt black aluminium profiles factory fitted into each slot.

Manually adjustable through the diffuser face, they allow the direction of airflow to be altered as required through the creation of low pressure zones beneath extended blades.



### End caps

End caps incorporate a 19mm flange, contain the airflow within the diffuser, and finish off the installation aesthetically.

Supplied in the same finish as the diffuser and factory fitted.

Flat end caps are standard fit with diffusers specified with a plasterin frame.



#### **Mitred corners**

Mitred corners can be supplied for when the building design requires an unbroken length of diffuser, even through corners.

Mitred corners are normally supplied as a  $90^{\circ}$  angle, but can be manufactured to any angle if required.





### Slot box options

#### Spigot mounted volume control dampers

NCA Series 900 SBD single blade dampers can be factory fitted into slot box spigot/s.

Dampers are fitted with a locking quadrant as standard, and are available with actuators or lengths of cord for remote operation if required.

### **Fixing lugs**

Factory fitted to the sides of slot boxes, fixing lugs enable use of slot boxes with drop rod fixing systems.

Lugs protrude 40mm from each side of the box, and have centrally prepunched holes of 10mm diameter.

### Internals painted matt black

Slot boxes can be sprayed matt black internally if required.

#### **Equalising plates**

Designed to equalise airflow throughout the length of the slot box, equalising plates consist of a factory fitted piece of perforated steel sheet positioned in front of the spigot.

By forcing air to spread out into the whole box, a more equal flow through the diffuser length is created, rather than majority exiting the diffuser where the spigot is located.

### Internal insulation

To aid both thermal and acoustic performance, slot boxes can be internally lined with 10mm black self-adhesive foam insulation.

Slot box insulation can reduce cross-talk between rooms, absorb noise from air handling units and prevent damage to building fabric due to condensation.

Insulation is a closed cell type ensuring minimal absorption of moisture, and is Class O rated when tested against BS 476 pt 6 2000.

A full specification sheet is available on request.

### **Fixings**

#### **Goalpost brackets**

Required to connect a linear slot diffuser to a slot box.

With the box prefitted into the aperture, brackets should be fitted to the diffusers using the supplied M4 machine screws. When the diffuser is pushed up into the box, the flared legs of the bracket will latch into the returns on the inside of the slot box.

The bolts can then be tightened to draw the diffuser up snugly into position.

Goalpost brackets cannot be used if the diffuser is fitted with an OBD (opposed blade damper).



#### Plasterboard ceiling goalpost brackets

Adapted from standard goalpost brackets, plasterboard ceiling goalposts have a 10mm flat extension on each leg.


This permits diffusers to be fitted straight into plasterboard ceilings, without the requirement for a slot box.

Plasterboard goalpost brackets cannot be used if the diffuser is fitted with an OBD (opposed blade damper).





### Selection data



0.62



### Finishes

Mill aluminium

Polyester powder coating to any RAL or BS colour (diffuser only)



## Ordering codes

### Example

1 - 2000mm long - LSD3 - DEF - EC - GP - RAL9010 c/w 1 - 2000 long - SB3 - 1 of 200mm dia - SBD - FL - INS

### Codes - Diffuser

1)	Quantity		
2)	Length (mm)	Length in mm	Length of the diffuser (taken to be nominal unless stated)
3)	Series	LSD <i>1-8</i>	Number of slots
4)	Damper	D	Opposed blade damper fitted (not with slot box)
5)	Frame type	*nothing* PLS	Flanged frame Plaster-in frame
6)	Internal deflectors	DEF	Internal deflectors fitted (recommended if diffuser is to be used for supply)
7)	End caps	EC	End caps fitted (flat end caps standard fit with PLS)
8)	Goalpost brackets	GP GPPB	Goalpost brackets (required if using a slot box, not with opposed blade damper) Goalpost brackets to suit a plasterboard ceiling (not with opposed blade damper)
9)	Finish	Mill RAL BS	Mill aluminium Polyester powder coated to RAL Polyester powder coated to BS
Codes	- Slot box		
1)	Quantity		
2)	Length (mm)	Length in mm	
3)	Series	SB <i>1-8</i> TESB <i>1-8</i> SB-PLS <i>1-8</i> TESB-PLS <i>1-8</i>	Side entry slot box (standard unless stated, state number of slots of diffuser) Top entry slot box (state number of slots of diffuser) Side entry slot box to suit LSD with plaster in frame (standard unless stated, state number of slots of diffuser) Top entry slot box to suit LSD with plaster in frame (state number of slots of diffuser)
4)	Spigots	Quantity and size	State quantity of spigots and size in mm
5)	Spigot mounted damper	SBD	Single blade flap damper factory fitted - Locking quadrant control as standard
6)	Equalising plate	EQ	Equalising plate fitted
7)	Fixing lugs	FL	Fixing lugs fitted
8)	Internal insulation	INS	10mm closed cell insulation fitted to internal surfaces
9)	Internals painted black	IN-BLACK	Internal surfaces of box painted matt black

Leave code section blank if no option is required.




## HVC & NCA products

HVC offer the significant advantage of manufacturing both in duct and duct terminal equipment, making us a one stop shop for all your HVAC needs.

The products shown below are a selection, not an exhaustive list. Go to **www.h-v-c.com** for details on all HVC and NCA products.

### HVC: Grilles, Diffusers, Louvres and Volume Control Dampers



### NCA: Fire and Volume Control Dampers











Assessed to ISO 9001 Cert/Ref No. 1186

All details within this brochure are correct at time of publication. However HVC's policy is one of continual product development. The right is reserved to alter any details published in this brochure without any prior notice. Any changes will appear on www.h-v-c.com as soon as is practically possible.

All information in this brochure is designed to be used for informative purposes only. HVC will not be legally bound by anything contained within this publication, or any other information distributed.

All references to companies not part of the HVC group of companies are used with the permission of their respective owners.

HVC Supplies (Stourbridge) Ltd Jason House Amblecote West Midlands DY8 4EY United Kingdom

Tel: +44 (0)1384 376555 Fax: +44 (0)1384 392555

sales@h-v-c.com